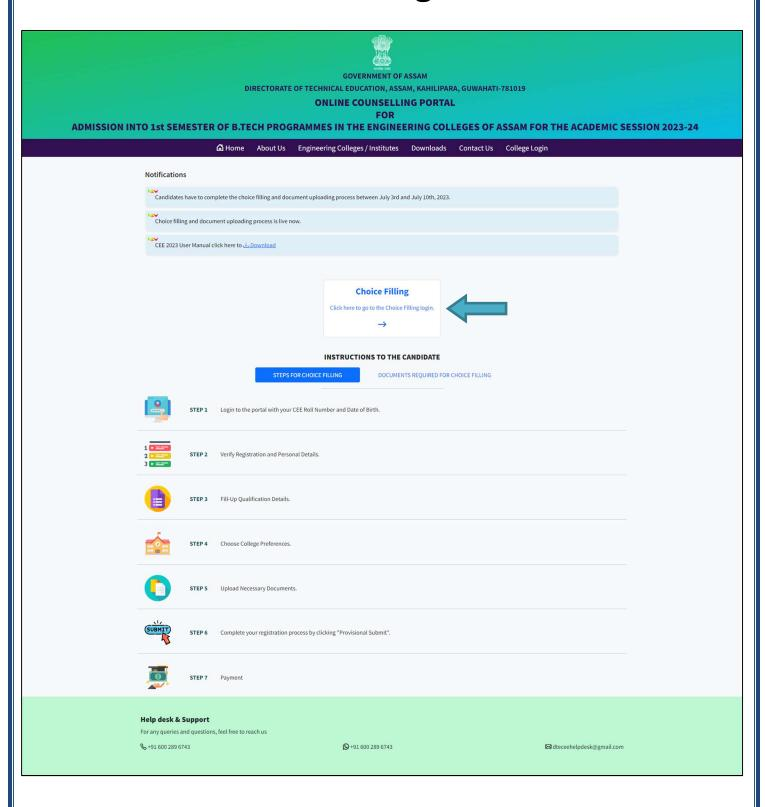


User Manual for Online Choice filling of Institutes & Branches and Necessary Document Upload Process for Admission into 1st Semester of B.Tech Programmes in the Engineering Colleges/Institutes of Assam for the Academic Session 2023-24

DIRECTORATE OF TECHNICAL EDUCATION, ASSAM

> Click on the **Choice Filling** button.



Step 1: Log In

➤ Log in to the portal and enter your **CEE-2023 Roll**No. and your **Date of Birth** and the **Security Code**.

GOVERNMENT OF ASSAM DIRECTORATE OF TECHNICAL EDUCATION, ASSAM, KAHILIPARA, GUWAHATI-781019 ONLINE COUNSELLING PORTAL FOR ADMISSION INTO 1st SEMESTER OF B.TECH PROGRAMMES IN THE ENGINEERING COLLEGES OF ASSAM FOR THE ACADEMIC SESSION 2023-24			
ி Home About	Us Engineering Colleges / Institutes	Downloads Contact L	ls College Login
	Log in CEE Roll Number Date of Birth as per CEE application form Enter the Security code below 8237	Č	
Help desk & Support For any queries and questions, feel free to reach us \$\mathcal{C} +91 600 289 6743	© +91 600 289 6743		⊠ dteceehelpdesk@gmail.com

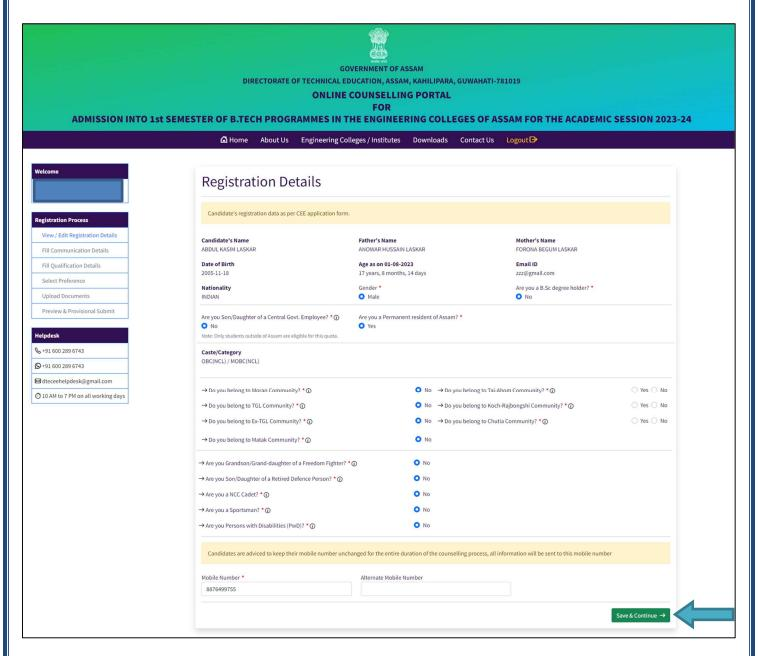
Candidate Dashboard

After Login click on the button marked below to complete the registration process.



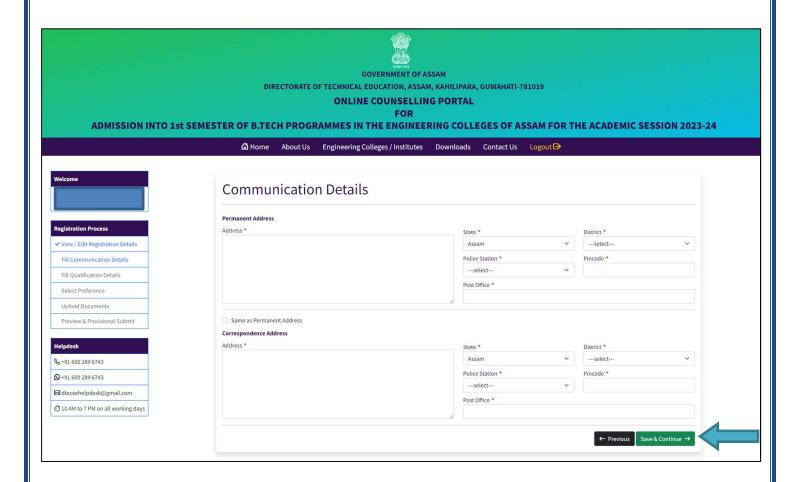
Step 2: Verify Registration Details

- ➤ Verify the Registration Data you entered at the time of **the CEE-2023 form fill-up**.
- > Registration Data cannot be modified or changed.
- ➤ You can update your **Mobile Number**, if required and add your **Alternate Mobile Number**.
- ➤ If you belong to **OBC/MOBC** category then you will have to update whether you belong to **Tai-Ahom** or **Koch-Rajbongshi** or **Chutia** community or not.
- > Then Click on Save & Continue button.



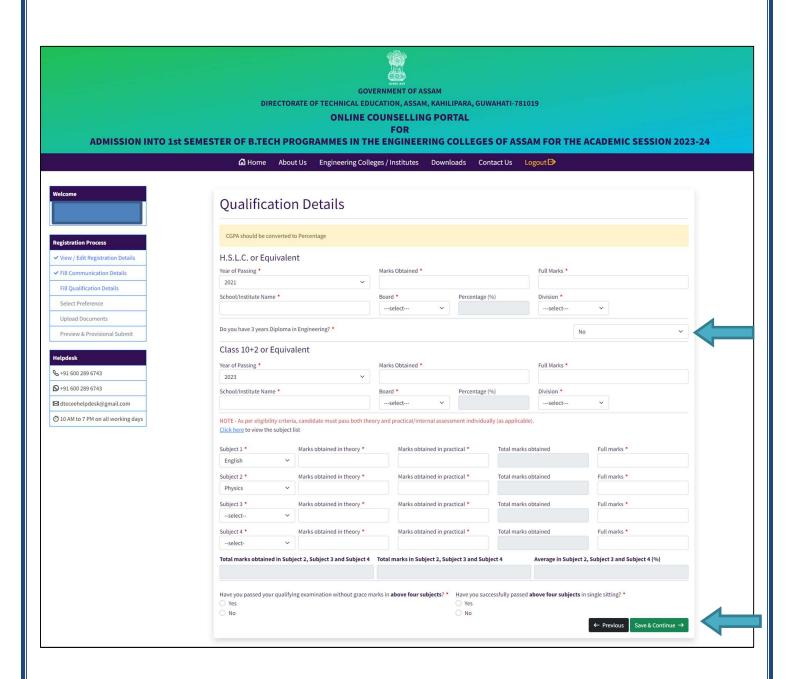
Step 3: Fill in Communication Details

- Enter your **Permanent Address** and **Communication Address**.
- ➤ After entering the addresses click on the **Save & Continue** button marked below.

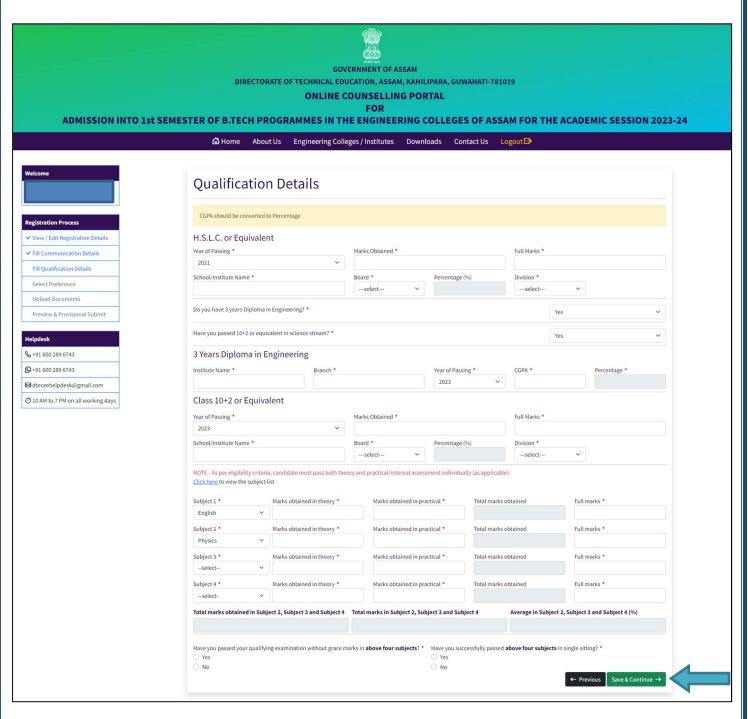


Step 4: Fill-Up Qualification Details

- ➤ For Candidates who have passed 10+2 or equivalent in Science stream, they have to enter the **3 years Diploma in Engineering** question as **No**.
- Enter your Qualification Details of HSLC or equivalent & 10+2 or equivalent examination.
- ➤ After entering the **Qualification Details**, click the Save & Continue button below.

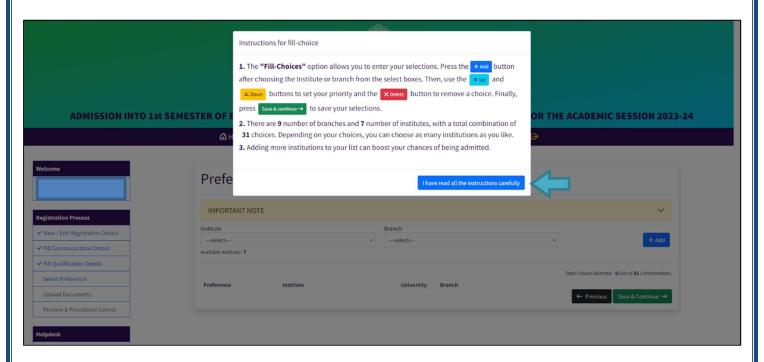


- For Candidates who have 3 years diploma in Engineering form SCTE board, they have to enter the **3 years Diploma in Engineering** question as **Yes**.
- ➤ Then they will have to enter whether they have passed 10+2 or equivalent in Science Stream or not.
- Enter your Qualification Details of HSLC or equivalent, 3 years Diploma in Engineering & 10+2 or equivalent (if applicable).
- ➤ After entering the **Qualification Details**, click the Save & Continue button below.

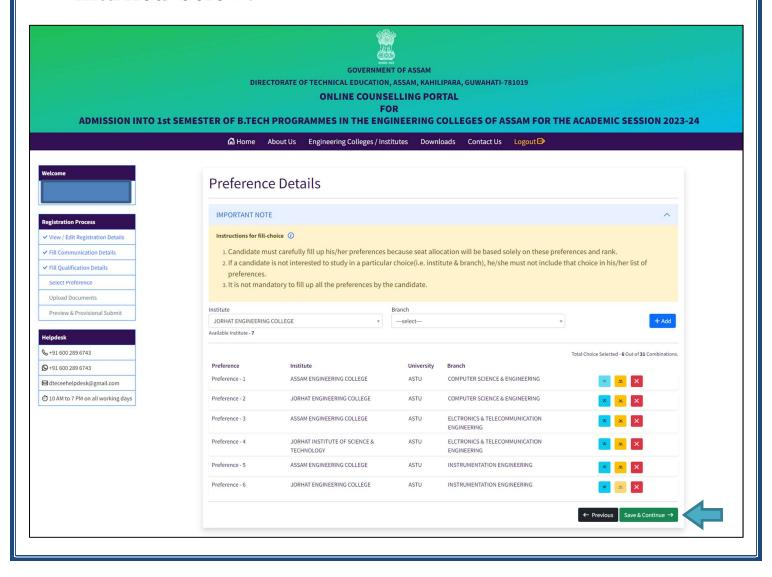


Step 5: Choose College Preferences

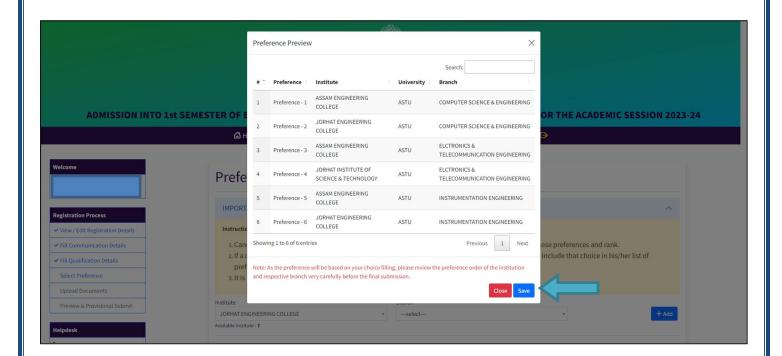
- Read the instructions carefully to **fill choices of colleges and branches**.
- > After that click on the button marked below.



- Add **Colleges & Branches** as per your choice and set the preference order of the same as shown in the instructions.
- After that click on the **Save & Continue** button marked below.

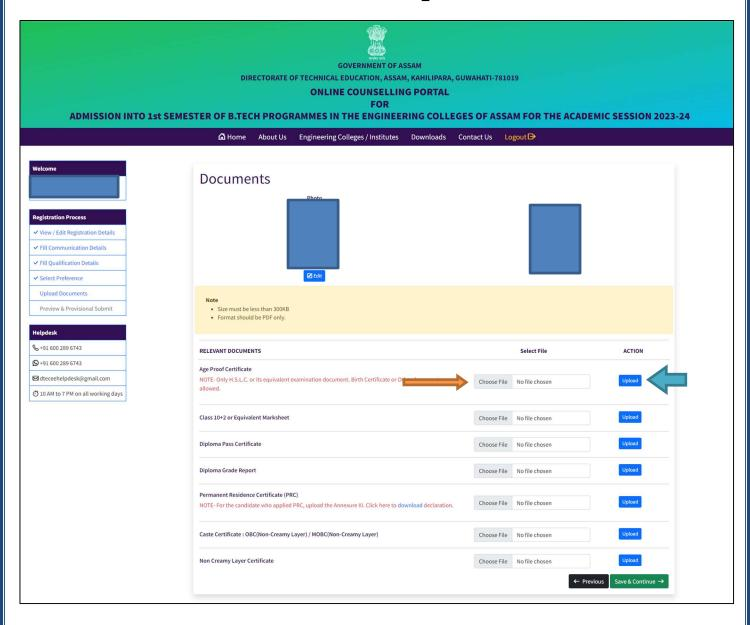


Check your preferences for **Colleges & Branches** and Click on the **SAVE** button.

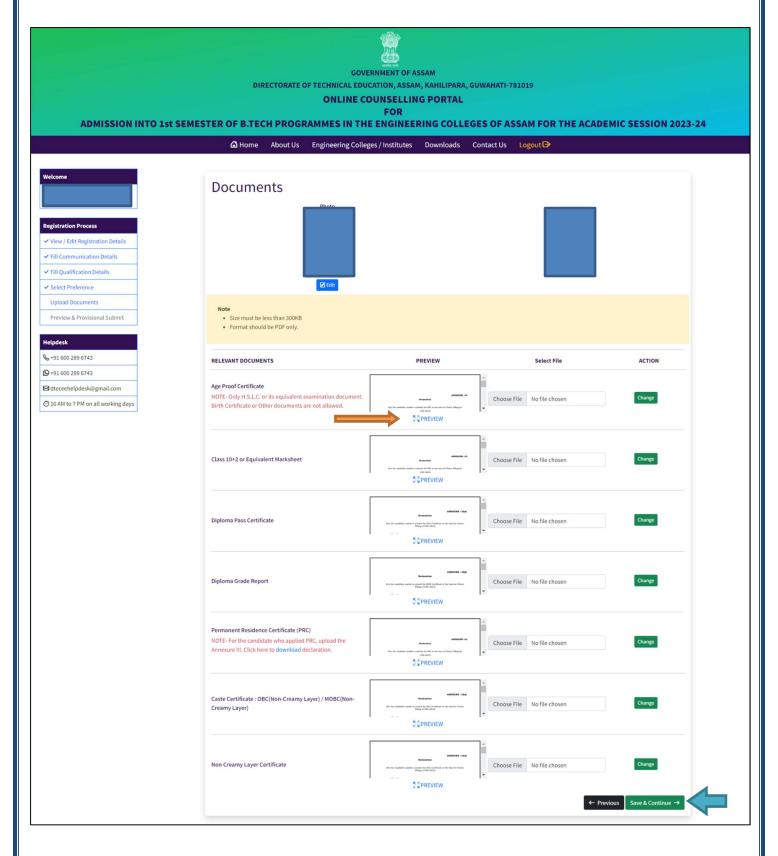


Step 6: Upload Documents

- ➤ Upload all the documents listed below. Format should be pdf only.
- First, click on the **Choose File** button and select the document and click on the **Upload** button.



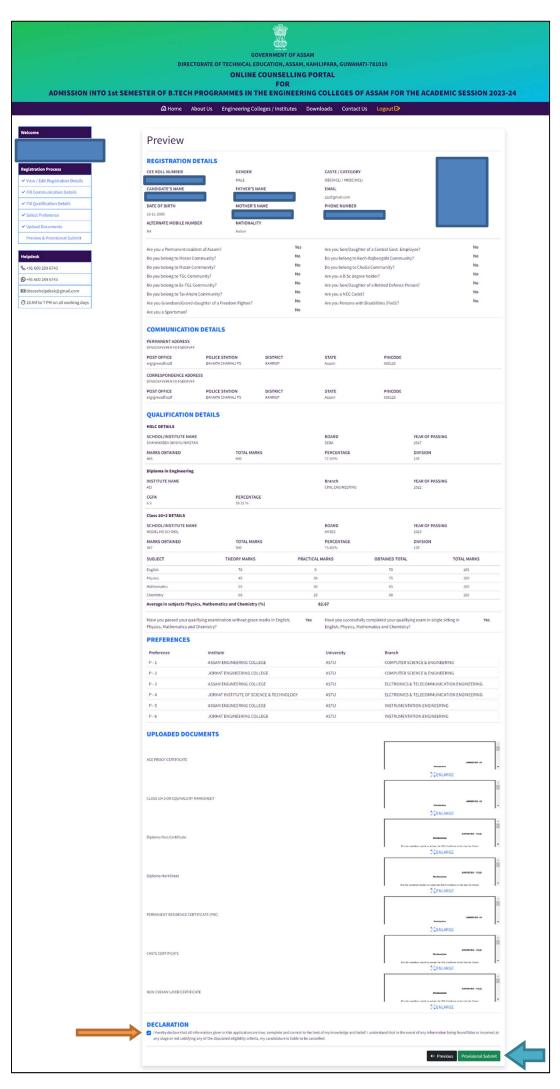
After uploaded the document can be viewed by clicking on the **Enlarge** button.



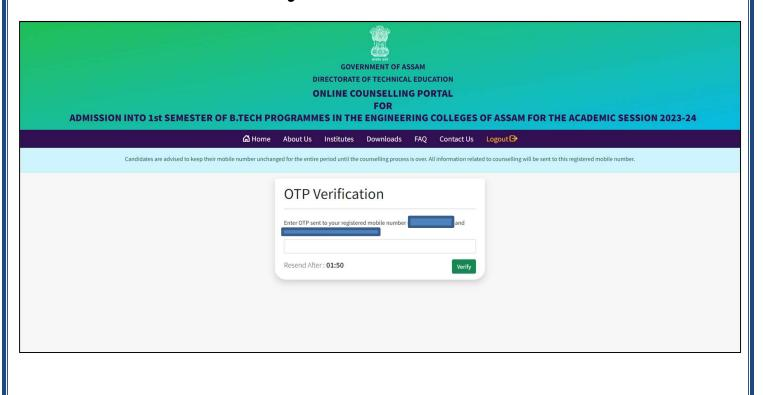
➤ Upload all the documents, then click on the **Save & Continue** Button.

Step 7: Preview & Final Submit

- ➤ Preview the data entered by you very carefully and tick mark the declaration.
- > Submit your Registration form by clicking on the **Final Submit** button.

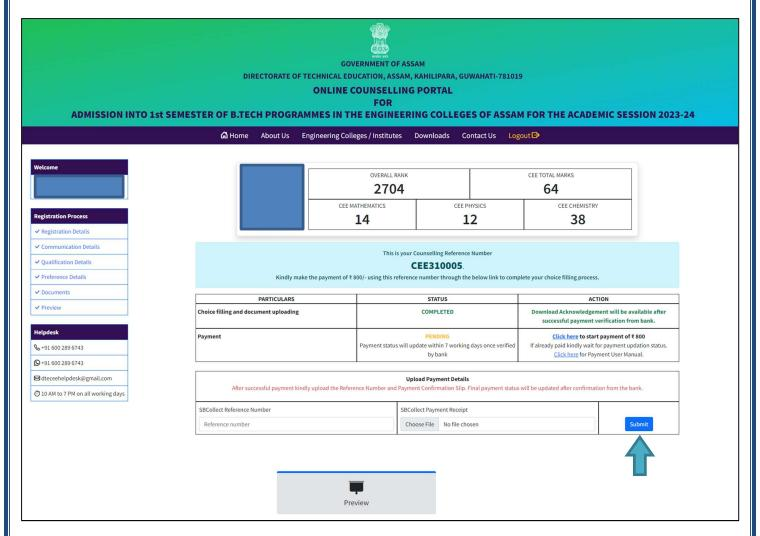


- Enter the OTP sent to your registered mobile no and E-Mail
- > Click on the **Verify** button.



Step 8: Payment of Counselling Fee

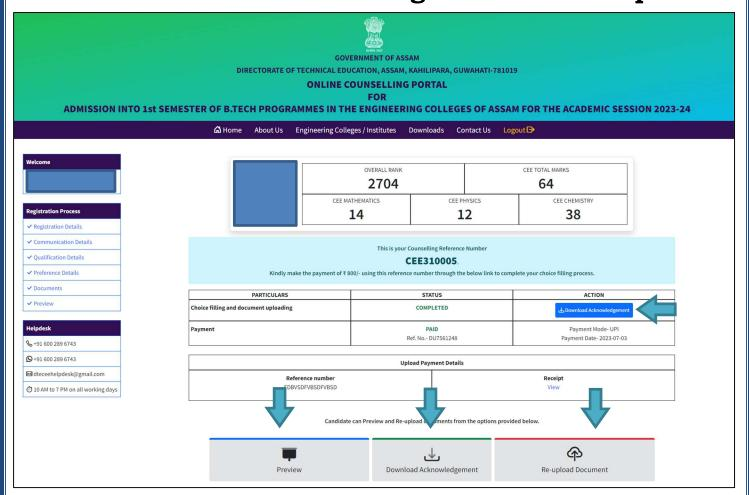
- Pay the **Counselling Fee** by clicking on the link marked below.
- The counselling Fee amount is **Rs. 800**.



Submit the **SBCollect Payment Reference Number** and upload the **Payment Receipt**.

Note: the payment status will be updated within 4-5 business days after confirmation by the bank.

Candidate Dashboard after Registration is completed



- ➤ Candidates can **View** their application form by clicking the **Preview** Button.
- Candidates can download their **Acknowledgement Slip** by clicking on the **Download Acknowledgement**button.
- ➤ Candidates can **Re-upload** any document if required by clicking on the **Re-Upload Document** button.

